

USER INSTRUCTIONS - FAST CHARGER

CHOOSE FROM THE ACCESS POINTS BELOW



EV Green Charger Card


To start charging



Scan your
 EV Green Charger Card



 Choose the suitable cable and plug the charging cable into your vehicle



 Press the "Start" button on the charger

To stop charging



 Scan your EV Green Charger Card and Press the "Stop" button on the charger



Disconnect the cable from your vehicle and return it to the charging port

Press the EMERGENCY STOP button in case of an emergency!









A red or yellow light indicates an error

QR Code

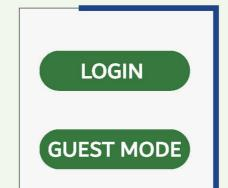




To start charging



 Scan the QR code on the charging station through DEWA Smart App or Smart Device Camera

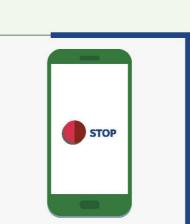


 Log-in or choose Guest Mode and follow the steps on your device screen



 Choose the suitable cable and plug the charging cable into your vehicle and select "Start Charging" on your device screen, then press the "Start" button on the charger

To stop charging



 Press the "Stop" button on your device screen



Disconnect the cable from your vehicle and return it to the charging port



Note: Forcefully removing the cable will damage your vehicle and the charging station. Please follow the instructions carefully.

For more information and registration enquiries,
Please call 04 601 9999
Email: customercare@dewa.gov.ae